SECURITIES AND EXCHANGE COMMISSION Washington, D.C. 20549

FORM 8-K

CURRENT REPORT

PURSUANT TO SECTION 13 OR 15(d) OF THE SECURITIES EXCHANGE ACT OF 1934

Date of Report (Date of earliest event reported): JUNE 2, 2003

CENTERPOINT ENERGY, INC. (Exact name of registrant as specified in its charter)

TEXAS (State or other jurisdiction (Commission File Number) of incorporation)

1-31447

74-0694415 (IRS Employer Identification No.)

1111 LOUISIANA HOUSTON, TEXAS (Address of principal executive offices)

77002 (Zip Code)

Registrant's telephone number, including area code: (713) 207-1111

ITEM 7. FINANCIAL STATEMENTS AND EXHIBITS.

(c) Exhibits.

The following exhibits are filed herewith:

- 99.1 Press release issued June 2, 2003 regarding presentation at the Deutsche Bank Electric Power Conference
- 99.2 CenterPoint Energy, Inc. slide presentation
- 99.3 CenterPoint Energy, Inc. external debt slide

ITEM 9. REGULATION FD DISCLOSURE.

On June 2, 2003, CenterPoint Energy, Inc. ("CenterPoint Energy") announced that it would present at the Deutsche Bank Electric Power Conference on June 11, 2003. A copy of the press release announcing the presentation is attached to this report as Exhibit 99.1. A copy of the slide presentation that CenterPoint Energy expects will be presented to various members of the utility industry and the financial and investment community at the Deutsche Bank Electric Power Conference is attached to this report as Exhibit 99.2. A copy of the slide presentation will also be available on CenterPoint Energy's website, www.centerpointenergy.com.

A copy of a slide presenting the external debt balances of CenterPoint Energy that CenterPoint Energy expects will be presented to various members of the financial and investment community from time to time is attached to this report as Exhibit 99.3. A copy of the slide will also be available on CenterPoint Energy, Inc.'s website.

The press release, the slide presentation and the external debt slide are being furnished, not filed, pursuant to Regulation FD. Accordingly, the press release, the slide presentation and the external debt slide will not be incorporated by reference into any registration statement filed by CenterPoint Energy under the Securities Act of 1933, as amended, unless specifically identified therein as being incorporated therein by reference. The furnishing of the press release, the slide presentation and the external debt slide is not intended to, and does not, constitute a determination or admission by CenterPoint Energy that the information in the press release, the slide presentation and the external debt slide is material or complete, or that investors should consider this information before making an investment decision with respect to any security of CenterPoint Energy or any of its affiliates.

SIGNATURE

Pursuant to the requirements of the Securities Exchange Act of 1934, the registrant has duly caused this report to be signed on its behalf by the undersigned hereunto duly authorized.

CENTERPOINT ENERGY, INC .

Date: June 11, 2003 By: /s/ James S. Brian

James S. Brian

Senior Vice President and Chief Accounting Officer

EXHIBIT INDEX

Exhibit Number	Exhibit Description
99.1	Press release issued June 2, 2003 regarding presentation at the Deutsche Bank Electric Power Conference
99.2	CenterPoint Energy, Inc. slide presentation
99.3	CenterPoint Energy, Inc. external debt slide

[CENTERPOINT ENERGY LETTERHEAD]

CENTERPOINT ENERGY TO PRESENT AT DEUTSCHE BANK
ELECTRIC POWER CONFERENCE
LIVE VIA WEBCAST ON WEDNESDAY, JUNE 11, 2003, APPROX. 9:30 A.M. EDT

HOUSTON - JUNE 2, 2003 - CenterPoint Energy's (NYSE: CNP) president and chief executive officer, David M. McClanahan, will present an overview of the company at the Deutsche Bank 2003 Electric Power Conference on Wednesday, June 11, 2003.

The live webcast of the presentation will begin at approximately 9:30 a.m. Eastern time. You are invited to access the presentation on the Internet at www.centerpointenergy.com, in the Investors section. A replay of the presentation will be available approximately one hour after the live webcast, and will be archived on CenterPoint Energy's Web site.

CenterPoint Energy, Inc., headquartered in Houston, Texas, is a domestic energy delivery company that includes electric transmission and distribution, natural gas distribution and sales, interstate pipeline and gathering operations, and more than 14,000 megawatts of power generation in Texas. The company serves nearly five million customers primarily in Arkansas, Louisiana, Minnesota, Mississippi, Missouri, Oklahoma, and Texas. Assets total more than \$20 billion. CenterPoint Energy became the new holding company for the regulated operations of the former Reliant Energy, Incorporated in August 2002. With more than 11,000 employees, CenterPoint Energy and its predecessor companies have been in business for more than 130 years. For more information, visit the Web site at www.CenterPointEnergy.com.

- # # # -



David M. McClanahan

President and Chief Executive Officer

Deutsche Bank Electric Power Conference New York, NY June 11, 2003

www.CenterPointEnergy.com

June 11, 2003



Cautionary Statement Regarding Forward-Looking Information

From time to time we make statements concerning our expectations, beliefs, plans, objectives, goals, strategies, future events or performance and underlying assumptions and other statements that are not historical facts. These statements are "forward-looking statements" within the meaning of the Private Securities Litigation Reform Act of 1995. Actual results may differ materially from those expressed or implied by these statements. You can generally identify our forward-looking statements by the words "anticipate," "believe," "continue," "could," "estimate," "expect," "forecast," "goal," "intend," "may," "objective," "plan," "potential," "predict," "projection," "should," "will," or other similar words.

We have based our forward-looking statements on our management's beliefs and assumptions based on information available to our management at the time the statements are made. We caution you that assumptions, beliefs, expectations, intentions, and projections about future events may and often do vary materially from actual results. Therefore, we cannot assure you that actual results will not differ materially from those expressed or implied by our forward-looking statements.

Some of the factors that could cause actual results to differ from those expressed or implied by our forward-looking statements are described under "Risk Factors" beginning on page 26 in Item 1 and under "Certain Factors Affecting Future Earnings" beginning on page 58 of CenterPoint Energy, Inc.'s Form 10-K for the fiscal year ended December 31, 2002.

You should not place undue reliance on forward-looking statements. Each forward-looking statement speaks only as of the date of the particular statement, and we undertake no obligation to publicly update or revise any forward-looking statements.



CenterPoint Energy, Inc. A Diversified and Stable Energy Delivery Company

AGENDA

Company Overview

Financial Stability and Liquidity

Electric Restructuring and Managing through the Transition

Vision and Strategy

Post Transition Objectives

June 11, 2003

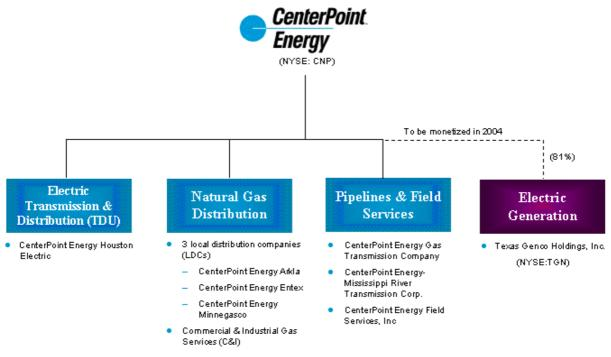
Deutsche Bank Beictric Power Conference



Company Overview

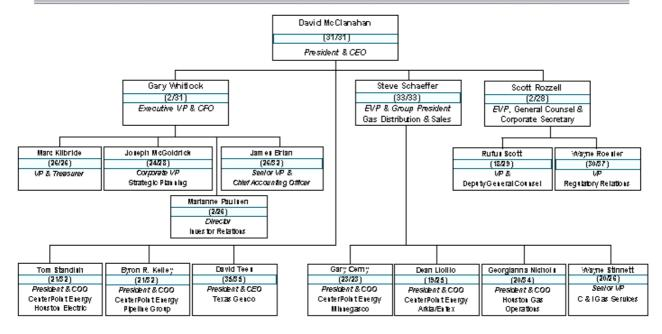


Focused on regulated domestic energy delivery





Management Team: Significant industry and regulatory experience



Note: Numbers in parentheses indicate years with company/years of business experience.



Low risk, diversified business with large scale

- Approximately 5 million metered customers
- Attractive service territories
 - Gulf Coast area among highest electricity consumption in U.S.
 - Houston is nation's 4th largest city with growth above national average
 - Minneapolis/ St. Paul gas usage per customer among highest in country
 - Added over 100,000 metered customers in 2002
- Business and geographic diversification reduces economic and regulatory risks
- Operational synergies across businesses
- No commodity risk at the electric utility
- Gas adjustment clauses mitigate fuel price risk at LDCs
- Strong customer service focus

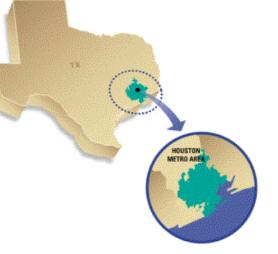
n in U.S.
national

Electric T&D
Ges LDCs
Interstate Gas Pipelines



CenterPoint Energy Houston Electric Electric Transmission & Distribution Utility

- Delivers power in the open ERCOT retail market
 - 5,000 square mile service area in and around Houston
 - Represents 1/3 of ERCOT electricity consumption
 - · Approximately 1.8 million metered customers
 - Population growth rate above national average; almost 50,000 metered customers added in 2002
- Reputation for reliability and high quality service
- No commodity risk or supply obligation
- Regulated by PUC of Texas
 - 11.25% authorized ROE on 40% equity
 - Rate base of \$3.3 billion
- 2002 Operating Income: \$400 million (excludes ECOM of \$697 million)

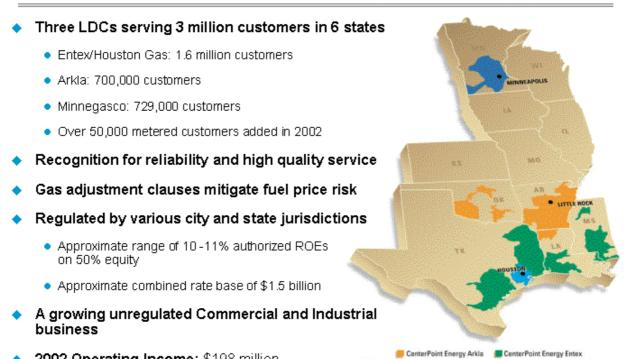




CenterPoint Energy Houston Gas Operations - CenterPoint Energy Minnegasco

CenterPoint Energy Resources Corp. **Natural Gas Distribution**

2002 Operating Income: \$198 million

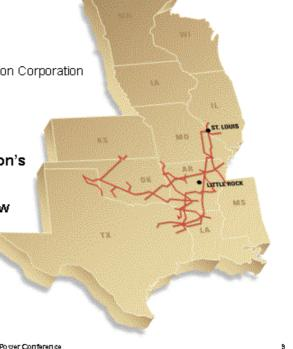




CenterPoint Energy Resources Corp. Natural Gas Pipelines and Gathering

Two FERC-regulated pipelines:

- · CenterPoint Energy Gas Transmission Company
- CenterPoint Energy Mississippi River Transmission Corporation
- An unregulated gas gathering subsidiary
 - · CenterPoint Energy Field Services, Inc.
- Strategically located at the center of the nation's gas transportation infrastructure
- Steady and consistent earnings and cash flow
- 2002 Operating Income: \$153 million



June 11, 2003

Deutsche Bank Beictric Power Conference

Texas Genco

Electric Generation



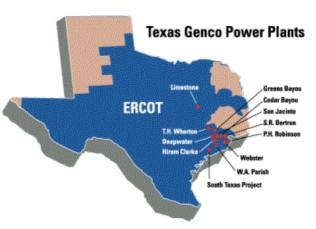
- Net generating capacity of 14,175 MW located in the ERCOT market
- Attractive, low-cost, solid fuel base-load portfolio
- Flexible, load following gas fleet

2003 Diluted EPS Guidance: \$1.10-\$1.30*

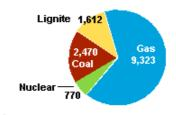
fall of April 24, 2003 and not updated

CAPACITY BY DISPATCH TYPE (MW)





CAPACITY BY FUEL TYPE (MW)





Financial Stability and Liquidity



Recent transactions provide stability and liquidity

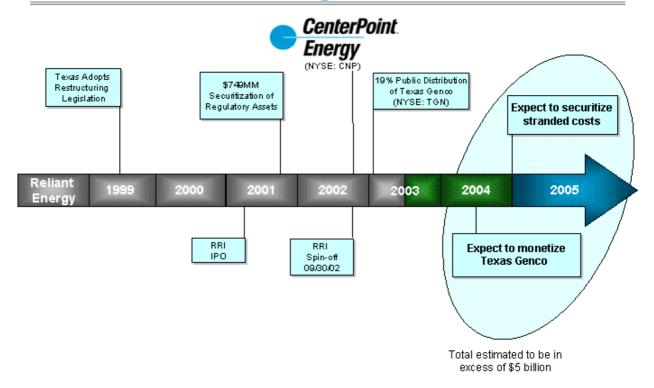
- February 2003: Amended \$3.85 billion bank credit facility
 - Extended term to mid-2005, beyond expected Texas Genco monetization and stranded costs recovery.
 - Eliminated \$1.2 billion in mandatory payments in 2003
 - Dividend capped at an annual \$.40 per share during life of facility
 - Allowed access to capital markets on reasonable terms
- March May 2003: Raised almost \$3 billion through the capital markets
 - \$1,150 million issued at CenterPoint Energy, Inc. used primarily to reduce parent credit facility
 - \$962 million issued at CenterPoint Energy Houston Electric used to call higher cost debt, repay a debt
 maturity and repay intercompany debt part of which was used to reduce parent credit facility
 - \$762 million issued at CenterPoint Energy Resources Corporation (CERC) used to partially refinance
 upcoming maturity and to repay an expiring revolving credit facility
- Established a \$200 million revolving credit facility at CERC
- Reduced \$3.85 billion credit facility by \$1 billion to \$2.85 billion
 - Eliminated vesting of warrants and further potential dividend restriction
- Provides current liquidity



Electric Restructuring and Managing through the Transition



CNP evolution to a stable regulated business





De-leveraging through monetization of Texas Genco

- Texas Genco expected to be monetized in 2004
 - January 2003 distribution of 19% of Texas Genco common stock allows for market valuation for stranded costs recovery proceeding
 - Reliant Resources, Inc. (RRI) has the option to purchase CenterPoint's remaining ownership.
 - RRI's option period is from January 10, 2004 through January 24, 2004
 - Purchase price is calculated using the highest consecutive 30 day average closing stock price during the 120 trading days immediately preceding January 10, 2004
 - To the extent a premium is included in the valuation made by the Public Utility Commission of Texas, a control premium of up to 10% may be added
- Management is developing contingency plans to monetize Texas Genco should RRI not exercise its purchase option



De-leveraging through recovery of stranded costs

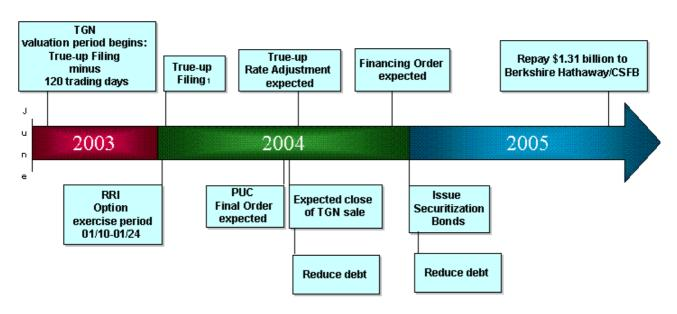
Texas Electric Restructuring Law

- Established clear mechanism for recovery and securitization of stranded costs
- First round of securitization provided for recovery of our generation-related regulatory assets
 - Successfully completed in October 2001 with the issuance of \$749 million of Transition Bonds
- The 2004 true-up sets the stage for the second round of securitization the four key components are:
 - Regulatory book value of generation assets at year end 2001 (including redirected depreciation and excess mitigation) <u>plus</u> subsequent environmental commitments through May 2003 <u>less</u> market value of Texas Genco determined based on "partial stock valuation" method*
 - ECOM recorded in 2002-2003
 - Fuel under-recovery for the period from August 1, 1997 through January 30, 2002.
 - "Price to beat" clawback (to be reimbursed to us by Reliant Resources)
- Proceeds from stranded costs recovery and sale of TGN will be used to reduce debt

^{*}Current total market value of Texas Genco is approximately \$1.7 billion based on June 6, 2003 TGN stock price of \$21.11 without consideration of any control premium



Transition timeline



f). Assumes a PUC filling date of January 12, 2004 per PUC proposed rule June 11, 2003.

Deutsche Bank Beictric Power Conference

17



Vision and Strategy



Our vision is simple and focused, and provides clear direction for our strategy



To Be Recognized As America's Leading Energy Delivery Company...and More





- We define success as being viewed by all of our key stakeholders as a leading energy delivery company
 - Shareholders
 - Customers
 - Communities
 - Employees





- We are focused on the U.S. energy delivery businesses
 - Focus on the continental U.S. market
 - Focus on regulated energy delivery businesses
- We act as one company, CenterPoint Energy
- We will pursue value enhancing growth
 - Participate in industry consolidation when and as appropriate
 - Explore businesses complementary to our energy delivery focus, e.g., gas gathering and unregulated C&I gas services

CenterPoint Energy

Our strategy is reflected in three simple phrases: One Company, Get It Right and Grow

2002 2003 2004 2005 2006

Get It Right

Use best practices to achieve top quartile efficiency and operating performance

Implement process-driven

Achieve high levels of service reliability and customer

Execute our regulatory plan to

recover stranded costs and strengthen our balance sheet

operational excellence

satisfaction

Focus on domestic energy delivery

Grow

- Expand existing core businesses
- Build and expand complementary and synergistic businesses
- Add new energy delivery businesses
- Participate in joint ventures and alliances that create shareholder value

One Company

- Leverage scale and synergies
- Refine business model and remove barriers between business units
- Implement common processes
- Create a single, high performance culture
- Demand accountability
- Recognize our 130-year history

Deutsche Bank Beictric Power Conference



Business/financial objectives during transition

Maximize returns:

- . Ensure gas LDCs are eaming allowed rates of return
- · Capture growth in existing service territories
- Implement productivity improvements company-wide

Optimize cash flow

- Prioritize and defer discretionary capital expenditures through disciplined commitment review process
- Adopt common business models and take advantage of company scale to optimize operation & maintenance expenditures

Strengthen balance sheet

- Monetize Texas Genco
- Securitize stranded costs
- Reduce debt



Post Transition Objectives



Post transition financial objectives: 2006 and beyond

Earn at or above current EPS levels by:

- Replacing ECOM and Texas Genco earnings
 - reduce interest expense
 - achieve allowed return and above average LDC growth through rate relief and efficiency improvements
 - capture organic growth in core businesses
 - increase profitability of pipeline and field services and C & I business
 - implement productivity improvements company-wide
 - grow through complementary expansion

Target dividend pay-out of 50 - 70% of sustainable earnings

Strengthen balance sheet

- Aggressive working capital and capital expenditure management
- Optimize debt levels and capital structure
- Achieve and maintain investment grade ratings



Why CenterPoint Energy? Low risk, diversified business with large scale

- Large-scale, diversified regulated domestic energy delivery business
 - Mix of electric and natural gas assets
- Stable earnings and cash flow
- Attractive service territories
 - Diversified economic and regulatory position
 - Gulf Coast and Minneapolis/St. Paul among nation's highest growth and consumption
- Low risk, regulated businesses
 - No electric commodity obligation at TDU
 - No Provider of Last Resort risk at the TDU
 - Low commodity risk exposure at gas LDCs
- Clear path to recovery of generation investment and de-leveraging of balance sheet
- Well-run core businesses focused on regulated domestic energy delivery
 - Specific strategies and performance objectives implemented
 - Growth opportunities will evolve as we delever and execute our strategy



CenterPoint Energy

Always There.

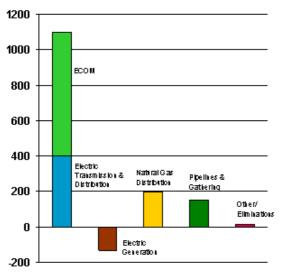


Appendix



2002 Performance

(\$ in millions, except per share amounts)



2002 RESULTS

Operating Income	\$1,329
Other Income	1
Interest Expense*	(765)
Income Taxes	(197)
Income from Continuing	\$366
Operations [™]	
Income from Continuing	\$1.22
Operations [™] , per share	

Total 2002 Operating Income: \$1,329

^{&#}x27; Includes distribution on Trust Preferred Securities

^{**} reflects certails reclassifications subsequent to December 31,2002 pursuant to SFAS Nos. 144 and 145; See Center Point Energy, Inc. May 12,2003 Form 8-K



Reconciliation of 2002 Operating Income to EBIT and EBIT to Income from Continuing Operations*

(\$ in millions)	Electric Transmission & Distribution	Electric Generation	Natural Gas	Pipelines &	Other/	Consolidated
Operating income	\$1,097**	(\$133)		\$153	\$14	\$1,329
Loss on AOL Time Warner investment					(500)	(500)
Gain on indexed debtsecuri				480	480	
Other income, net	21	3	12	5	(18)	19
ЕВП	1,118	(130)	210	158	(24)	1,328
Interest expense and distrib on trust preferred securities Income tax expense						(765) (197)_
Income from Continuing Operations						\$366

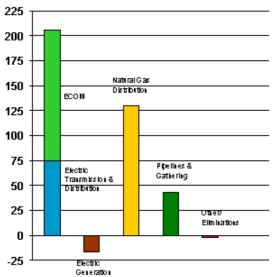
^{*} See CenterPoint Energy, Inc May 12, 2003 Form 8-K for certain reclassifications subsequent to December 31, 2002 pursuant to SFAS Nos. 144 and 145

^{**} Includes \$697 million of ECOM



2003 Q1 Results and 2003 Guidance

(\$ in millions, except per share amounts)



Total 2003 1Q Operating Income: \$360

2003 Q1 RESULTS

Operating Income	\$360
Other Income/(Expense)	(3)
Interest Expense*	(238)
Income Taxes	(40)
Minority Interest	2
Income from Continuing Operations**	\$81
Income from Continuing	\$0.27

Income from Continuing Operations**, per share

2003 Diluted EPS Guidance: \$0.85-\$1.00***

2003 annualized dividend: \$0.40/share

¹ Includes distribution on Trust Preferred Securities

[&]quot; before our utative effect of accounting change

^{***} as of April 24, 2003 and not updated



Reconciliation of 1st Quarter 2003 Operating Income to EBIT and EBIT to Income from Continuing Operations before Cumulative Effect of Accounting Change

(\$ in millions)	Electric Transmission & Distribution	Electric Generation	Natural Gas Distribution	Pipelines & Gathering	Other/ Eliminations	Consolidated
Operating income	\$206*	(\$17)	\$130	\$43	(\$2)	\$360
Loss on AOL Time Warner investment					(49)	(49)
Gain on indexed debt securities					43	43
Other income, net	8	0	4	2	(11)	3
EBIT	214	(17)	134	45	(19)	357
Interest expense and distribution on trust preferred securities						(238)
Income tax expense						(40)
Minority interest						2
Income from Continuing Operations before cumulative effect of accounting change						\$81

^{*} Includes \$132 million of ECOM



Stranded Costs Illustrative Calculation

(Note: Illustrates calculation methodology only. Actual values will not be determined until time of stranded costs filing in early 2004)

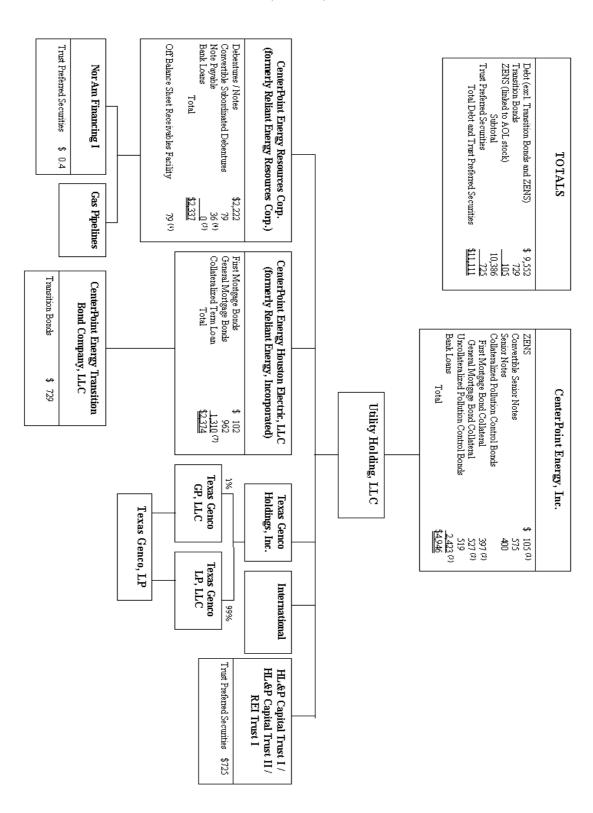
	(\$ in millions)
Net regulated book value at 12/31/01 (after mitigation)	\$3,200
Environmental expenditures (Jan. '02 - May '03)	300
Reversal of T&D redirected depreciation	840
Excess mitigation credits (Jan. 02 - June '04)	560
ECOM (2002 - 2003) (a)	XXX
Other (e.g. fuel under/over recovery, less retail clawback)	xxx
Total items to reconcile at true-up	\$X,XXX
Market value of Texas Genco (b)	(X,XXX)
Amount to recover through securitization	\$X,XXX

⁽⁹⁾ Represents the difference between market prices received in the Texas PUC auctions and earlier estimates of those prices in the PUC's ECOM model. 2002 ECOM was \$697 million.

Equal to the average daily closing price of Texas Genco for the 30 consecutive trading days chosen by the PUC out of the 120 trading days immediately preceding the true-up filing, plus a control premium of up to 10%.

External Debt and Trust Preferred Securities of CenterPoint Energy, Inc. and its Subsidiaries May 31, 2003

(in millions)



- (1) Principal amount on which 2% interest is paid is \$840 million. Debt component is \$105 million.
- (2) The collateralized pollution control bonds (aggregating \$924 million are obligations of CenterPoint Energy, Inc. However, CenterPoint Energy Houston Electric, LLC has issued first mortgage bonds aggregating \$397 million and general mortgage bonds aggregating \$527 million as collateral for the CenterPoint Energy, Inc. obligations.
- (3) Borrowings under \$2.846 billion bank facility.
- (4) Non-interest bearing obligation to a former affiliate related to monies previously advanced to CenterPoint Energy Resources Corp. by a third party and for which the former affiliate remains obligated. Payable in June 2005.
- (5) Borrowings under \$200 million bank facility.
- (6) Advances under \$150 million receivables facility; advances are not reflected as debt on the balance sheet.
- (7) Loan is collateralized by general mortgage bonds.
- (8) Amounts shown exclude unamortized discount and premium.