UNITED STATES SECURITIES AND EXCHANGE COMMISSION

Washington, D.C. 20549

FORM 8-K

CURRENT REPORT

Pursuant to Section 13 or 15(d) of the Securities Exchange Act of 1934

Date of Report (Date of earliest event reported): September 28, 2016

CENTERPOINT ENERGY, INC.

(Exact name of registrant as specified in its charter)

Texas (State or other jurisdiction of incorporation) 1-31447 (Commission File Number) 74-0694415 (IRS Employer Identification No.)

1111 Louisiana Houston, Texas (Address of principal executive offices)

77002 (Zip Code)

Registrant's telephone number, including area code: (713) 207-1111

Check the appropriate box below if the Form 8-K filing is intended to simultaneously satisfy the filing obligation of the registrant under any of the following provisions (see General Instruction A.2. below):

□ Written communications pursuant to Rule 425 under the Securities Act (17 CFR 230.425)

□ Soliciting material pursuant to Rule 14a-12 under the Exchange Act (17 CFR 240.14a-12)

D Pre-commencement communications pursuant to Rule 14d-2(b) under the Exchange Act (17 CFR 240.14d-2(b))

D Pre-commencement communications pursuant to Rule 13e-4(c) under the Exchange Act (17 CFR 240.13e-4(c))

Item 7.01 Regulation FD Disclosure

The attached Exhibit 99.1 is a slide presentation that will be used at the Wolfe Research Power and Gas Leaders Conference on September 28, 2016 that discusses macroeconomic trends and earnings drivers for CenterPoint Energy, Inc. ("CenterPoint Energy"). The slide presentation is being posted on and the presentation will be available live at 3:30 p.m. ET, via webcast, through CenterPoint Energy's website. An audio replay will be available on CenterPoint Energy's website.

Item 9.01 Financial Statements and Exhibits.

Exhibit 99.1 is furnished, not filed, pursuant to Item 7.01. Accordingly, the information in Exhibit 99.1 will not be incorporated by reference into any registration statement filed by CenterPoint Energy under the Securities Act of 1933, as amended, unless specifically identified as being incorporated by reference.

(d) Exhibits.

EXHIBIT NUMBER	EXHIBIT DESCRIPTION
99.1	Slides to be presented at the Wolfe Research Power and Gas Leaders Conference on September 28, 2016

SIGNATURE

Pursuant to the requirements of the Securities Exchange Act of 1934, the registrant has duly caused this report to be signed on its behalf by the undersigned hereunto duly authorized.

Date: September 28, 2016

CENTERPOINT ENERGY, INC.

By: /s/ Kristie L. Colvin

Kristie L. Colvin Senior Vice President and Chief Accounting Officer EXHIBIT DESCRIPTION

EXHIBIT NUMBER

99.1

Slides to be presented at the Wolfe Research Power and Gas Leaders Conference on September 28, 2016

CenterPoint Energy

Wolfe Research Power and Gas Leaders Conference

September 28, 2016





Exhibit 99.1

Cautionary Statement



This presentation and the oral statements made in connection herewith contain statements concerning our expectations, beliefs, plans, objectives, goals, strategies, future operations, events, financial position, earnings, growth, costs, prospects capital investments or performance or underlying assumptions (including future regulatory filings and recovery, liquidity, capital resources, balance sheet, cash flow, capital investments and management, financing costs, and rate base or customer growth) and other statements that are not historical facts. These statements are "forward-looking statements" within the meaning of the Private Securities Litigation Reform Act of 1995. You should not place undue reliance on forward-looking statements. Actual results may differ materially from those expressed or implied by these statements. You can generally identify our forward-looking statements by the words "anticipate," "believe," "continue," "could," "estimate," "expect," "forecast," "goal," "intend," "may," "objective," "plan," "potential," "predict," "projection," "should," target," "will," or other similar words. The absence of these words, however, does not mean that the statements are not forward-looking.

Examples of forward-looking statements in this presentation (including, but not limited to, the information presented on slide 7) include statements about our Continuum acquisition, including statements about future financial performance, margin and operating income and growth, guidance, including earnings and dividend growth, future financing plans and expectation for liquidity and capital resources, tax rates and interest rates and expense, among other statements. We have based our forward-looking statements on our management's beliefs and assumptions based on information currently available to our management at the time the statements are made. We caution you that assumptions, beliefs, expectations, intentions, and projections about future events may and often do vary materially from those expressed or implied by our forward-looking statements.

Some of the factors that could cause actual results to differ from those expressed or implied by our forward-looking statements include but are not limited to the timing and impact of future regulatory, legislative and IRS decisions, financial market conditions, future market conditions, economic and employment conditions, customer growth, Enable Midstream's performance and ability to pay distributions, and other factors described in CenterPoint Energy, Inc.'s Form 10-K for the period ended December 31, 2015 and Form 10-Q for the period ended June 30, 2016 under "Risk Factors" and "Management's Discussion and Analysis of Financial Condition and Results of Operations - Certain Factors Affecting Future Earnings" and in other filings with the SEC by CenterPoint Energy, which can be found at www.centerpointenergy.com on the Investor Relations page or on the SEC's website at <u>www.sec.gov</u>.

This presentation contains time sensitive information that is accurate as of the date hereof. Some of the information in this presentation is unaudited and may be subject to change. We undertake no obligation to update the information presented herein except as required by law.

Investors and others should note that we may announce material information using SEC filings, press releases, public conference calls, webcasts and the Investor Relations page of our website. In the future, we will continue to use these channels to distribute material information about the Company and to communicate important information about the Company, key personnel, corporate initiatives, regulatory updates and other matters. Information that we post on our website could be deemed material; therefore, we encourage investors, the media, our customers, business partners and others interested in our Company to review the information we post on our website.

Use of Non-GAAP Financial Measures

In addition to presenting its financial results in accordance with generally accepted accounting principles (GAAP), including presentation of net income and diluted earnings per share, CenterPoint Energy also provides guidance based on adjusted net income and adjusted diluted earnings per share, which are non-GAAP financial measures. Generally, a non-GAAP financial measure is a numerical measure of a company's historical or future financial performance that excludes or includes amounts that are not normally excluded or included in the most directly comparable GAAP financial measure. CenterPoint Energy's adjusted net income and adjusted diluted earnings per share (accultation excludes from net income and diluted earnings per share, to-market gains or losses resulting from the company's Energy Services business are not estimable.

Management evaluates the company's financial performance in part based on adjusted net income and adjusted diluted earnings per share. We believe that presenting these non-GAAP financial measures enhances an investor's understanding of CenterPoint Energy's overall financial performance by providing them with an additional meaningful and relevant comparison of current and anticipated future results across periods. The adjustments made in these non-GAAP financial measures exclude items that Management believes do not most accurately reflect the company's fundamental business performance. CenterPoint Energy's adjusted net income and adjusted diluted earnings per share non-GAAP financial measures should be considered as a supplement to, and not as a substitute for, or superior to, net income and diluted earnings per share, which respectively are the most directly comparable GAAP financial measures. These non-GAAP financial measures also may be different than non-GAAP financial measures used by other companies.

investors.centerpointenergy.com

Texas Utilities Houston Electric & Texas Natural Gas Distribution

CenterPoint. Energy

3

Houston Electric



- Annual metered customer growth in 2015: 2.1% ⁽¹⁾
- Regulatory mechanisms to recover rate base: DCRF, TCOS

Texas Natural Gas Distribution



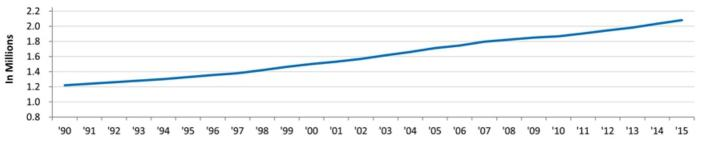
- Annual TX customer growth in 2015: 1.6% ⁽¹⁾
- TX regulatory mechanism to recover rate base: GRIP

⁽¹⁾ As of December 31, 2015 DCRF – Distribution Cost Recovery Factor; TCOS – Transmission Cost of Service; GRIP – Gas Reliability Infrastructure Program

Houston Electric Growth



Houston Electric Residential Meter Count ⁽³⁾



In 2015, metro Houston led the nation in population growth, adding 159,000 residents (more than Dallas or Atlanta) ⁽⁴⁾

CenterPoint had in excess of 2% meter growth year-over-year as of Q2 2016

Job growth data from the Texas Workforce Commission
2016 job growth forecast from the Greater Houston Partnership
Meter count data from CenterPoint Energy
Houston population growth from the U.S. Census Bureau

investors.centerpointenergy.com

CenterPoint.

Energy

Houston Economy A Diverse and Growing Economy



Industry Share of Houston MSA Employment



- 20.5% Trade, Transportation, and Utilities
- 15.3% Professional and Business Services
- 12.9% Government
- 12.8% Educational and Health Services
- 10.9% Leisure and Hospitality
- 7.7% Manufacturing
- 7.2% Construction
- 3.6% Other Services
- 3.3% Finance and Insurance
- 2.9% Mining and Logging (Upstream Energy)
- 1.9% Real Estate and Rental and Leasing
- 1.0% Information



If Houston were an independent nation, the region would have the 26th largest economy in the world, behind Belgium and ahead of Norway.



Source: Greater Houston Partnership Q3 2016 www.houston.org



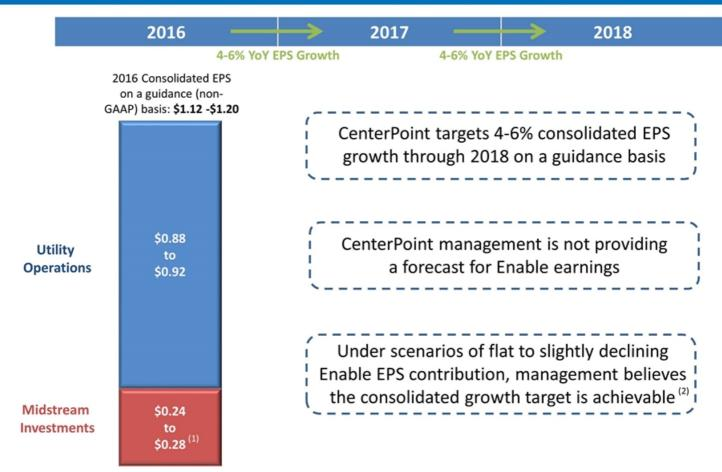
Source: Port of Houston www.portofhouston.com



Source: Houston Airport System www.fly2houston.com

2016 Earnings Guidance



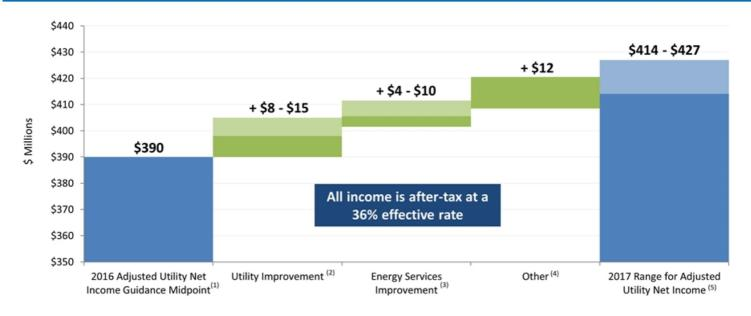


(1) Enable is expected to represent 20-25% of 2016 earnings (guidance) (2) Enable has not provided a forecast for 2017 Note: Refer to slide 2 for information on non-GAAP measures

investors.centerpointenergy.com

CenterPoint Utility Operations Performance Drives Consolidated EPS Growth Target of 4 - 6%





Assumptions include:

⁽¹⁾ 2016 EPS guidance (non-GAAP) midpoint of \$0.90 with 433 MM shares

(2) 2% Houston Electric customer growth, 1% Gas Distribution customer growth and both 2016 filings and potential 2017 filings ⁽³⁾ 2017 operating income improvement from \$38 MM to \$45 - \$55 MM

⁽⁴⁾ Interest expense improvements and full-year income from investment in Enable Midstream series A preferred units

⁽⁵⁾ Utilizes the midpoint of the 2016 EPS guidance (non-GAAP) plus the minimum and maximum of all ranges shown

* Does not include the impact of additional drivers, including weather, changes in effective tax rates and ROW revenues

investors.centerpointenergy.com



8

Expect to continue delivering long-term value...

- Targeting 4 6% year-over-year EPS growth through 2018 with dividends to follow
- Annualized 2016 dividend of \$1.03 per share would provide a yield of 4.3% ⁽¹⁾
- Solid historical dividend growth expected to continue
- Competitive P/E multiple given CNP's risk profile

as a result of strong fundamentals.

- Strong operating cash flow and balance sheet
- Capital investment in transmission and distribution assets expected to sustain earnings momentum
- Capital recovery mechanisms at electric and natural gas utilities help reduce regulatory lag
- Expanded Energy Services business expected to provide earnings growth
- Lack of generation assets reduces the environmental risks generally associated with a fully-integrated utility
- Low commodity prices and the competitive retail electric market help keep customer bills low

(1) As of market close on September 22, 2016